RESEARCH ARTICLE

Open Access



Influence of weather on the behaviour of reintroduced Przewalski's horses in the Great Gobi B Strictly Protected Area (Mongolia): implications for conservation

Anna Bernátková¹, Ganbaatar Oyunsaikhan², Jaroslav Šimek³, Martina Komárková¹, Miroslav Bobek³ and Francisco Ceacero^{1*}

Abstract

Background: Reintroduction is a common technique for re-establishing threatened species. However, the adaptation to novel habitats with distinct conditions poses a risk of failure. Weather conditions affect the behaviour of animals, and thus, their adaptation to new conditions and survival. Reintroduced Przewalski's horses living in Mongolia's continental arid climate with extreme temperature and precipitation variability, serve as an ideal model species for studying the behavioural response of selected groups to these harsh conditions.

Methods: The research was conducted in The Great Gobi B Strictly Protected Area, Mongolia. In summer 2018, three groups were recorded (Azaa, Tsetsen and Mares18) involving 29 individuals. In Spring 2019, 4 groups were recorded (Azaa, Tsetsen, Hustai1 and Mares19) involving 34 individuals. In Autumn 2019, 4 groups were recorded (Azaa, Tsetsen, Hustai2 and Tanan) involving 35 individuals. Thirteen weather variables were recorded in 10-min intervals, together with the percentage representation of selected behavioural categories (feeding, locomotion, resting, and social). The effect of weather on behaviour was analysed through GLMM. Influence of the group-history factors (recently reintroduced, long-term reintroduced and wild-born) was also analysed.

Results: Feeding significantly increased with cloudy and windy conditions and was more frequent in autumn than spring and summer. Locomotion was positively explained by temperature and cloudiness and was higher in summer than spring and autumn. Resting behaviour decreased with altitude and cloudiness, and the dispersion of the group was lower when resting. Increased social interactions were observed with higher temperatures and were more frequent in summer compared to spring and autumn. Differences were found in the display of the behaviours among the selected harems, showing interesting patterns when grouping them according to their origin and experience.

Conclusions: Weather patterns seem to influence the behaviour of Przewalski's horse. These results might assist in further management plans for the species, especially in the view of intensifying climate change and alteration of weather patterns. As previously suggested, after approximately 1 year, horses adapt to novel conditions and display the typical behavioural pattern of wild-born Przewalski's horses.

*Correspondence: ceacero@ftz.czu.cz

¹ Faculty of Tropical AgriSciences, Czech University of Life Sciences Prague, Prague, Czech Republic Full list of author information is available at the end of the article



© The Author(s) 2022. Open Access This article is licensed under a Creative Commons Attribution 4.0 International License, which permits use, sharing, adaptation, distribution and reproduction in any medium or format, as long as you give appropriate credit to the original author(s) and the source, provide a link to the Creative Commons licence, and indicate if changes were made. The images or other third party material in this article are included in the article's Creative Commons licence, unless indicated otherwise in a credit line to the material. If material is not included in the article's Creative Commons licence and your intended use is not permitted by statutory regulation or exceeds the permitted use, you will need to obtain permission directly from the copyright holder. To view a copy of this licence, visit http://creativecommons.org/licenses/by/4.0/. The Creative Commons Public Domain Dedication waiver (http://creativeco mmons.org/publicdomain/zero/1.0/) applies to the data made available in this article, unless otherwise stated in a credit line to the data. Keywords: Activity budget, Arid environments, Equus ferus przewalskii, Gobi Desert, Soft-release

Background

Reintroduction is an attempt to bring back species to areas of their historical range, and it is a common technique for in situ conservation. It is one of the most effective conservation techniques for re-establishing and supporting threatened species populations, sometimes the only way, however they have a relatively low success rate [1-3]. Access to large enough areas of suitable habitat (especially important for larger species) and the genetic makeup of the reintroduced population are the most critical determinants of a reintroductions long-term success [2-4]. As a result of scarcity of such large suitable areas, some animal species, such as northern bobwhite (*Colinus virginianus*), roe deer (*Capreolus capreolus*), or Pzewalski's horse (*Equus ferus przewalskii*) have been reintroduced to the edge of their original habitat [5-10].

Another obstacle in reintroduction is the lack of knowledge on the ecology of the reintroduced species prior to its disappearance from the native area [9-11]. In general, most reintroductions pose a risk of failure as they require the movement of animals from a relatively secure environment (such as zoos and breeding facilities) to a harsh environment which might often be located on the edge of their original habitat [12]. After the translocation animals require time and space in order to be able to recover from the stress of transportation and to maintain and develop key cognitive processes such as habitat utilisation, antipredatory behaviours, social behaviours and territory or home range establishment [13–15]. Therefore, the preferred method of release for many reintroduced species worldwide, including mammals, is soft-release. It allows animals to become accustomed to its new environment, while they are still being fed and/or protected from predators [16–21]. Time spent in the acclimatisation facility allows animals to develop affinity to novel habitat as well as with opportunities to adjust to local environmental conditions [19, 22, 23].

Przewalski's horse was listed as Extinct in the Wild from 1996, with the last individual seen in 1969 in the Guntamga spring of the Great Gobi B Strictly Protected Area (GGBSPA). Thanks to the ongoing reintroduction efforts the species is listed as Endangered from 2011 [11]. The Przewalski's horse is a flagship species which could be used for conservation of the whole habitat [24]. But reintroduction into its former habitat and further conservation is fraught with challenges and requires immense effort [25].

At the GGBSPA, which is the part of Great Gobi Biosphere Reserve, the first reintroduced horses were released from acclimatisation enclosures in spring of 1997 and currently, there is a mixture of recently reintroduced, long-term reintroduced and wild-born animals (wild-born individuals are in majority [26];). At present, there are 349 Przewalski's horses, involving 24 harems, and 3-5 bachelor groups. Two hundred thirty-one of the horses are females and 148 are males. From 1992 to 2019, a total of 131 horses were transported from the zoos and reserves into the GGBSPA. Of these, 36 were males and were 95 females. Of the currently living horses, 315 were born in the Gobi, the remaining 34 horses were translocated to the area (personal communication with Dalaitseren Sukhbaatar, Takhi researcher, GGBSPA). Inland continental and arid climate of the GGBSPA is defined by extreme temperature and precipitation variability through the year with temperatures varying from -40 to 40 degrees Celsius. Extreme drought of the warm-season and snow cover limiting animals from grazing in the cold season can occur in the same year. Dzud (extremely severe winter) induced wild-horse mortality rates of 21% in 2000/2001 and of 60% in 2009/2010 (livestock mortality was even higher, 67% in 2009/2010). This is a huge challenge for small and isolated animal populations such as the reintroduced population of Przewalski's horse [27]. Therefore, horses living in these extreme conditions serve as an ideal model species for monitoring the relationship between reintroduced animals and their environment.

In reintroduced and endangered species habitat use is one of the key studied factors [28, 29]. In equids, forage abundance is the most important determinant for habitat use because of their digestive anatomy [30, 31] and they may spend more than half of their daily time budgets grazing to get enough nutrients [32]. However, inconsistent and contradictory information has been described by previous observations of the feeding behaviour and daily budget of horses (feral horses [24-34]; wild horses [25, 32, 35]:). In Hustai National Park, Mongolia, harems of Przewalski's horses usually feed in the morning and evening, before and after the walk to the water source [25, 35]. In the spring, summer and autumn, groups typically migrate up to higher altitudes to rest in shade during the day. In the cold season, they tend to relax on sunny south-facing areas and spend more time at lower altitudes [35]. Under seminatural conditions, average feeding rate of Przewalski's horses in spring is much higher than at any other period of year, and the level of activity is generally high. In summer, the feeding levels are lowest compared to the rest of the year and activity shifts to the night. In autumn, the level of activity and feeding is usually high. In winter, the average daily activity is lower than at any other period of the year and the level of feeding is usually high (12 Przewalski's mares [24]).

It is apparent, that feeding behaviour of Przewalski's horses is influenced by the seasonal changes in their habitat. The GGBSPA is considered to be the edge of the original habitat of, Przewalski's horses [5, 7, 8]. In such dry habitat, they need to stay close to water points to be able to drink at least two times per day [10] and their behaviour is affected by this need [36]. Ranging behaviour of the Przewalski's horses in this area is also widely fluctuating, forcing them to sustain excessive heat load. Only after the sunset and during cooler climatic conditions, they are able to move to more favourable feeding areas [37]. At the GGBSPA, there is a mixture of recently reintroduced, long-term reintroduced and wild-born animals [26], and behaviour and habitat use of the recently reintroduced animals is possibly influenced by the need to adapt to novel conditions as identified by Scheibe et al. [38]. The study of Scheibe et al. [38] analysed activity and feeding behaviour of the herd of Przewalski horses over a 2.5-year period in a semi-reserve in Europe. The observation cycle involved an adaptation to nature-like conditions in the first year. But only after the first winter in the semi-reserve, horses showed a similar annual trend to that observed by other studies aimed at the annual budget of Przewalski's horses [38].

For the successful management of this endangered species, knowledge on its ecology considering possible differences of animals of different origins is vital. This need is exacerbated by the constant population growth, demanding larger areas of suitable habitat. There is a lack of research on the influence of weather conditions on Przewalski's horse behaviour and, in addition, most of the published data is from captive populations. It is critical to have more information about the effect of environmental conditions on daily budget and habitat use of the horses translocated to the novel habitat and to apply such knowledge to the management of the species.

In this paper, we aimed to present the most important patterns of behavioural response of the Przewalski's horse to selected weather factors in the highly demanding environment of the GGBSPA. We hypothesized that the response would differ according to the group origin and experience, as by previous research it was described, that after release, Przewalski's horses do not present the typical behavioural pattern of wild individuals. Our finding could servefor the selection of future reintroduction sites, as climate change-altered habitats may become a new norm and the ability of appropriate response of the species to the changing environmental conditions may present the biggest conservation challenge in the future.

Materials and methods Study area

The GGBSPA (established in 1975) is a part of the Great Gobi Biosphere Reserve. Currently, it encompasses over 18,350 km² of desert steppe and desert habitat [26]. This protected area located in SW Mongolia is a reintroduction site for the Przewalski's horse and an important refuge for several other endangered species [39, 40]. Despite its protected area status, the GGBSPA is used by about 130 families with close to 70,000 heads of livestock mainly in winter and during spring and fall migration [41].

The climate of the GGBSPA is continental and very dry. The temperatures differ significantly both during the day and night and between the seasons. The altitude ranges from 1100 to 2900 m above mean sea level (mamsl) and the annual mean temperatures are below zero (°C) [26]. The GGBSPA is situated between the Altai Mountains and borders with China. The amount of precipitation is within the typical range of semi-desert climate (around 150 mm per year). Most of the precipitation falls in the summer rains. However, not only the drought and the large temperature gradient, but also the enormous annual differences are characteristic for the habitat. Plants have to cope with water stress and a high temperature gradient. The high degree of mobility of animals is essential in order to be able to find suitable habitats depending on the situation [26].

Data collection

Authorisation for working with this endangered species in the protected area was granted by the director of the Strictly Protected Area.

The data collection was conducted in three different seasons (late spring, summer, autumn) in the groups described in Table 1. The season was defined according to the consultation with rangers of GGBSPA and local inhabitants (the herders move from winter to summer camps in spring and back in autumn). The studied harems were classified as recently reintroduced (from 2 days up to 3 months after the transport from Europe, fenced area), long-term reintroduced (released after a one-year acclimatization period), and wild-born (born in the wild). The harems were localised by binoculars during daily monitoring routines. Once one of the target harems was localised, the harem was approached and filmed from a close distance (from 150 m to 800 m) by the 4K Panasonic VX1 video camera with tripod. The video recordings were made every day across the whole study period (in Summer, Spring, Autumn respectively) and each observation day was dedicated to one group. We typically spent time from morning till afternoon or from midday to evening with each group. When possible, we aimed

Group	Season/year	Obs. hours	Group experience ^a	Individuals	Nr. of breeding ♀	Stability index ^b	Age of foals ^c
Azaa	Summer/18	18.5	wild-born	1 dom ^d . ð , 9 ♀ , 3 ð , 4 foals	6	0.86	46
Mares18	Summer/18	17.5	recently reintroduced	4 Q	4	0.00	-
Tsetsen	Summer/18	11.2	wild-born	1 dom. ♂, 4 ♀, 3♂	3	0.00	-
Azaa	Spring/19	30	wild-born	1 dom. &, 8 ₽, 2&, 3 foals	5	0.83	26
Hustai1	Spring/19	25.5	long-term reintroduced	1 dom. ð , 4 9	4	0.00	-
Mares19	Spring/19	21	recently reintroduced	3 Q	3	0.00	-
Tsetsen	Spring/19	31.5	wild-born	1 dom. ð, 5 9, 3ð, 3 foals	4	0.75	28
Azaa	Autumn/19	22.5	wild-born	1 dom. &, 6 ₽, 2&, 5 foals	5	1.00	100
Tanan	Autumn/19	21	long-term reintroduced	1 dom. ð , 4 Q	4	0.00	-
Hustai2	Autumn/19	20	recently reintroduced	1 dom. ð, 3 9	3	0.00	-
Tsetsen	Autumn/19	25	wild-born	1 dom. &, 5 ♀, 3&, 3 foals	4	1.00	128

Table 1 Description of the studied groups

^a Group experience: recently reintroduced (from 2 days up to 3 months after the transport from Europe, fenced area); long-term reintroduced (after 1 year acclimatization period, released); wild-born (born in the wild). One mare in wild-born Azaa harem was born in captivity in Europe and reintroduced to the GGBSPA in 2004

^b Counted as the inter-yearly changes in the number of breeding mares (in %; number of mares present in the herd during the previous and the observation year, divided by the number of mares present in one or another year

^c Average age of foals (in days) at the end of each selected observation

^d Dominant

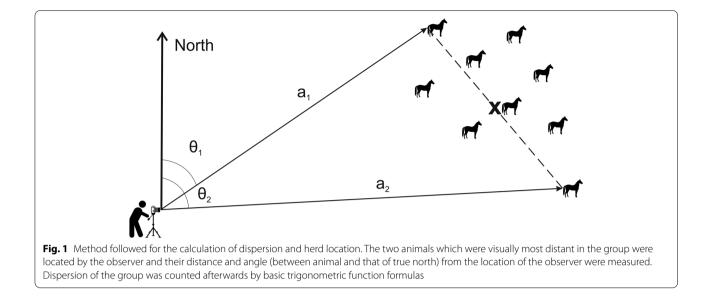
to change the group every day and spend equal percentage of morning-afternoon/midday-evening period with each group to collect comparable data in terms of environmental conditions and hours of observation. For the collection of weather conditions Kestrel 4500 Pocket Weather Tracker on a stabilised tripod was used. Weather variables (magnetic heading, true heading, wind speed, crosswind calculation, headwind/tailwind, temperature, wind chill, relative humidity, heat stress index, dewpoint temperature, wet bulb temperature, barometric pressure, altitude, density altitude, cloudiness) were summarised by the device in 10-minute interval together with GPS position of the observation point. The ranges for the data collected in each of the three study periods is shown in Table 2. Distance between the observation point and between each of the two most distant members of the group was measured with a rangefinder Nikon MONARCH 2000 and digital compass, also every 10 minutes so location and dispersion of the group could be calculated later on (Fig. 1). In summer 2018, 45 hours of recording were collected. In late spring 2019, 108 hours of videos were recorded. In autumn 2019, 88.5 hours of videos were recorded. Time of recording was similarly distributed among all studied groups.

For categorisation of the behaviours, an ethogram established during the initial data collection was used and complemented with other published material for horses [42, 43]. The ethogram (Table 3) consisted of 5 Categories (feeding, locomotion, resting, social and other) which included specific behaviours. The category

Table 2 Range of values recorded at each of the study periods						
for the different weather variables studied (mean is shown in						
parentheses); and mean time percentage dedicated to each						
behavioural category studied						

	Summer 2018	Spring 2019	Autumn 2019
WS (m/s)	0-8.4 (3.6)	0–12.9 (3.4)	0–8.8 (2.6)
CW (m/s)	0–7.6 (2.8)	0–12.8 (2.6)	0-8.8 (1.8)
HW (m/s)	—5.1 - 6.9 (0.7)	—8.4 - 7.6 (0.0)	-5.9 - 6.7 (-0.7)
TP (°C)	16.2–32.5 (23.8)	9.0–29.1 (20.2)	3.1–34.6 (18.4)
WC (°C)	15.3–32.5 (23.8)	5.5–29.1 (19.9)	3.1–27.4 (18.0)
RH (%)	1.9–67.3 (25.5)	0.2–69.7 (20.5)	3.0-67.4 (20.8)
HI (°C)	11.0–36.1 (21.6)	7.7–25.7 (17.7)	4.8-31.0 (16.0)
DP (°C)	-24,6-15.1 (-0.2)	-50.0 - 10.6 (-6.7)	-23.2 - 8.5 (- 8.3)
WB (°C)	8.1–19.4 (11.4)	2.1-14.3 (8.2)	0.3–13.3 (6.8)
BP (mb)	820.1-837.7 (829.6)	818.0-842.7 (830.9)	816.3-852.7 (836.5)
AL (m)	1583–1746 (1653)	1524–1767 (1640)	1429–1784 (1586)
DA (m)	2051-2774 (2363)	1738–2566 (2217)	1568–2522 (2085)
Clouds (%)	0–75 (15)	0–100 (18)	0–100 (17)
Feeding (%)	15.3	22.0	36.0
Locomotion (%)	14.0	11.7	8.6
Resting (%)	33.6	31.9	29.1
Social (%)	14.1	7.2	7.2
Other (%)	22.9	27.3	19.1

WS (m/s) windspeed, CW (m/s) crosswind calculation, HW (m/s) headwind/ tailwind, TP (°C) temperature, WC (°C) windchill, RH (%) relative humidity, HI (°C) heat stress index, DP (°C) dewpoint temperature, WB (°C) wet bulb temperature, BP (mb) barometric pressure, AL (m) altitude, DA (m) density altitude, clouds (location) = % of cloud cover in the place of observation



Other was computed to calculate accurately the percentage of the previous categories but was not used in further analyses. The average time dedicated to each behavioural category in each studied period is shown in Table 2. No interactions between selected herds or competition for resources was observed along the study.

Behavioural Observation Research Interactive Software (BORIS) was used for event logging, video coding and observation of the captured videos. Data from BORIS was transferred to Excel. This data was divided in 10minutes intervals in order to make them comparable to group position, group dispersion and weather data. Time dedicated to each behavioural category in every 10-minute interval (same as those intervals used for weather and dispersion) was calculated for each individual, then summarised for each group and finally, a percentage representation of each behavioural category was calculated.

Data analysis

All analyses were conducted in IBM[®] SPSS[®] Statistics 27. Pearson's correlations among all the weather variables were studied (Table S1, Additional file 1), and with the percentage representation of each studied behavioural categories (Table S2, Additional file 1), were conducted in order to measure the statistical relationship between these variables. Due to the high degree of correlation observed among the weather variables, the raw variables were grouped by Principal Component Analysis using a varimax rotation procedure. Six variables with an eigenvalue higher than 1 were selected: F1-T related to temperature, F2-H related to humidity, F3-Mag related to the magnetic heading, F4-Alt related to altitude, F5-Wind related to wind speed, and F6-Cloud related to

cloudiness. The contribution of the original variables to the extracted factors, eigenvalue and percentage of variance explained by each new factor is shown in Table 4.

Generalized Mixed Models were built in order to study the influence of the 6 selected weather factors, the group dispersion and the season on the percentage representation of each of the four selected behavioural categories. Data structure was set based on group and period, since most of the studied groups were studied in different periods. Group also entered the model as random factor. Data was also weighed based on the number of adult horses in the herd, which differed between the herds observed. Gamma distribution with log function was set for the models. From all the possible solutions of the model, we selected those with all significant or marginally significant variables and lower AIC value.

One-way ANOVA with post-hoc Tukey test was used to detect differences between the studied groups in the display of the studied behaviours, separately for each studied season.

Results

The models selected for each of the behavioural categories studied is shown in Table 5. The occurrence of feeding behaviour significantly increased with cloudiness (t=2.013) and under windy conditions (t=1.987) and was also more frequent in autumn compared to spring and summer (Fig. 2a). Locomotion was positively explained by temperature (t=3.251) and cloudiness (t=1.923), and also varied with the period being higher in summer compared to spring and autumn (Fig. 2b). The occurrence of resting behaviour decreased with altitude (t=-2.892, i.e., the animals preferred to rest

Category	Behaviour	Definition				
Feeding	Feeding	Food acquisition and investigation, very slow movement connected to feeding is categorized as feeding and not as walking.				
Locomotion	Lead	Movement to a particular direction while leading other group members, may be accompanied by head movements (up and down) and/or herding.				
	Follow	Move along the path of another horse (typically leading mare), usually at the same gait as the horse being followed. There is no attempt to direct the movement, attack, or overtake the leading horse.				
	Running	Fast movement to a particular place, fast movement towards and object or other horse is categorized as approach. Fast movement while following or leading some horse(s) is categorized as lead/follow.				
	Walking	Slow movement to a particular place, very slow movement connected to feeding is categorized as feeding, slow movement towards and object or other horse is categorized as approach, slow movement while following or leading some horse(s) is categorized as lead/follow.				
	Leaving the group	Movement performed in order to increase the distance of an individual from a group resulting in the group abandonment. The abandonment might last from several hours to days or become permanent				
	Coming back	Movement performed in order to decrease the distance of an individual from a group resulting in con- nection to the group. This behaviour typically follows leaving the group.				
Resting	Standing alert	Rigid stance with the neck elevated and the head oriented toward the object or animal of focus. The ears are held stiffly upright and forward, and the nostrils may be slightly dilated. The whinny vocalization may accompany this stance.				
	Stand resting	Standing relaxed with head down.				
	Resting	Laying down.				
Social	Approach	Movement of a horse in attempt to initiate a behaviour towards other horse.				
	Play	Behaviour appearing to have no immediate use or function for the animal, involving a sense of pleasure. Various behaviours presented while playing with other individual/s.				
	Grooming	Two members standing beside one another, usually head-to shoulder or head-to-tail, grooming (each) other's neck, mane, rump, or tail by gentle nipping, nuzzling, or rubbing.				
	Head resting	Horse is placing it's head on the other horse's body.				
	Head rubbing	Horse is rubbing it's head on the other horse's body. Not connected to sexual activity.				
	Olfactory investigation	Olfactory investigation involves sniffing various parts of another horses' head and/or body. Considered friendly if followed by another friendly behaviour.				
	Arched neck threat	Neck tightly flexed with the muzzle drawn toward the chest. Arched neck threats are observed during close aggressive encounters and ritualized interactions.				
	Bite threat	No contact is made. The neck is stretched, and ears pinned back as the head swings toward the target horse giving the warning to maintain distance.				
	Bite	Opening and rapid closing of the jaws with the teeth grasping the flesh of another horse. The ears are pinned, and lips retracted.				
	Chase	One horse pursuing another, usually at a gallop. The chaser typically pins the ears, exposes the teeth, and bites at the pursued horse's rump and tail. The horse being chased may kick out defensively with both rear legs.				
	Ears back	Ears pressed caudally against the head and neck. Typically associated with intense aggressive interac- tion.				
	Fight	Various behaviours associated with fighting, not a single aggressive movement. More than one of the aggressive attempts must be present. Striking, rearing, mounting, lunge, levade, repeated biting/kicking				
	Head bump	In two horses: a rapid lateral toss of the head that forcefully contacts the head and neck of another horse. Usually, the eyes remain closed and the ears forward.				
	Herding	Combination of a threat (usually bite) and ears laid back with forward locomotion, apparently directing the movement of another horse.				
	Interference	Disruption of combat of horses by moving between the fighting individuals, pushing, attacking, or sim- ple approaching the combatants. One or more horses may simultaneously interfere with an encounter.				
	Kick threat	Similar to a kick, but without sufficient extension or force to make contact with the target. The hind leg(s) lifts slightly off the ground and under the body in tense "readiness".				
	Kick	One or both hind legs lift off the ground and extend towards another horse, with apparent intent to make contact.				
	Push	Pressing of the head, neck, shoulder, chest, body or rump against another in an apparent attempt to displace target horse.				
	Retreat	Movement that maintains or increases an individual's distance from an approaching horse or a horse initiating some behaviour. The bead is usually held low, and ears turned back. The retreat can be at any				

gait, even very slow and little movement from the initiator.

initiating some behaviour. The head is usually held low, and ears turned back. The retreat can be at any

Table 3 Ethogram showing the categories used for describing the behaviour of the studied Prezewalski's horses

Table 3 (continued)

Category	Behaviour	Definition				
	Retreat chewing	Moving the lower jaw up and down in a chewing motion. A sucking sound may be made. Typically, the head and neck ate extended, with the ears relaxed and oriented back or laterally.				
	Threat	Giving the general appearance of a warning to maintain distance. Threats are typically not directed toward the particular part of the body of other horse.				
	Olfactory investigation social	Olfactory investigation involves sniffing various parts of other horses' head and/or body. Considered agonistic if followed by another agonistic behaviour.				
	Copulation	Stallion mounting the female from behind, neck arched over her back and forelegs resting on her sides.				
	Copulation attempt	Attempt for copulation without successful completion.				
	Defecating over	Defecation over faeces of other group members (typically females) presented by the stallion in a charac- teristic sequence: sniff faeces, step forward, defecate, pivot or back up, and sniff faeces again.				
	Female presentation	Mare presents herself facing away from the stallion, lifting her tail, posturing her body with hind legs slightly apart and often turning her head toward her posterior.				
	Head rubbing (sexual)	Stallion proceeds by rubbing his head on the female's flanks and (or) resting his chin on her back, usually extends his penis out of the prepuce.				
	Reproductive tending	Close following of an oestrous female by the male, without the directional driving observed in herding behaviour.				
	Sniffing faeces/urine	Sniffing, typically followed by flehmen, defecations and urinations performed by stallion towards faeces of females in oestrus.				
	Nursing	Recorded in mares. The foal's muzzle is in contact with the mare's udder, movement of milk down the oesophagus is visualized, or the foal is seen to grasp and hold the teat with its lips.				
	Suckling	Recorded in foals. The foal's muzzle is in contact with the mare's udder, movement of milk down the oesophagus is visualized, or the foal is seen to grasp and hold the teat with its lips.				
	Suckling attempt	The foal is trying to reach mare's udder with its muzzle.				
	Vocalization	Emitting a sound produced through the action of respiratory system, used in communication.				
Other	Defecating	The discharge of faeces from the body.				
	Drinking	The action or habit of consuming water.				
	Erection	Fully extended and tumescent penis.				
	Head bow	Repeated, exaggerated, rhythmic flexing of the neck such that the muzzle is brought toward the point of the breast.				
	Insect elimination	Waving of tail, kicking around and/or biting itself or hiding itself under the tail of another horse in attempt of insect elimination.				
	Masturbation	Erection with rhythmic drawing of the penis against the abdomen, with or without pelvic thrusting. Solitary or group activity (bachelors).				
	Solitary olfactory investigation	Olfactory investigation involves sniffing various parts of a ground or objects.				
	Rolling	Dropping from standing to sternal recumbency, then rotating one or more times from sternal to dorsal recumbency. Typically occurs on dusty or sandy areas.				
	Urinating	The discharge of urine from the body.				

in lowlands) and with cloudiness (t=-3.291), and the dispersion of the group was lower (t=-2.920, i.e., the animals were closer to each other while resting). Horses showed increased social interactions under higher temperature (t=2.633). Social interactions were also affected by period, being more frequent in summer compared to spring and autumn (Fig. 2c).

ANOVA analyses showed differences in the display of the studied behaviours among the studied harems. Overall inter-harem differences in spring were found for feeding (F=19.613, p < 0.001), locomotion (F=33.060, p < 0.001), resting (F=8.690, p < 0.001) and social (F=4.928, p = 0.002). In Summer, inter-harem differences were found for feeding (F=5.295, p = 0.006), locomotion

(F=23.394, p < 0.001), resting (F=5.370, p = 0.005), and social (F=5.957, p = 0.003). In Autumn, inter-harem differences were found for feeding (F=17.405, p < 0.001), locomotion (F=12.269, p < 0.001) and resting (F=2904, p = 0.034), but not for social (F=2.484, p = 0.060). Differences between specific harems are shown through superscripts in the figures, respectively for feeding (Fig. 3), locomotion (Fig. 4), resting (Fig. 5) and social (Fig. 6). These differences also show interesting patterns when grouping the harems according to their origin and experience in the area, thus the harems are grouped in the figures according to that (wild-born harems in dark green; long-term released harems in light green; recently reintroduced harems in white).

	F1-T	F2-H	F3-Mag	F4-Alt	F5-Wind	F6-Cloud
% Variance explained	28.234	13.653	13.511	13.414	11.839	11.300
Eigenvalue	4.517	2.185	2.162	2.146	1.894	1.808
MG (mag)	0.099	0.100	0.940	0.099	0.172	0.047
TR (True)	0.099	0.100	0.940	0.099	0.172	0.047
WS (m/s)	0.042	-0.045	0.135	0.069	0.955	0.054
CW (m/s)	0.039	0.027	0.182	0.094	0.942	0.082
HW (m/s)	-0.023	0.016	0.493	0.042	0.017	0.081
TP (°C)	0.984	-0.149	0.028	0.073	0.041	-0.008
WC (°C)	0.987	-0.132	0.013	0.064	-0.014	- 0.010
RH (%)	- 0.393	0.866	0.076	-0.011	- 0.050	0.219
HI (°C)	0.991	-0.026	0.046	0.079	0.044	0.015
DP (°C)	0	0.962	0.115	0.090	0.013	0.099
WB (°C)	0.740	0.631	0.114	0.086	0.020	0.146
BP (mb)	-0.182	-0.056	-0.124	-0.970	- 0.086	0.015
AL (m)	0.182	0.057	0.124	0.970	0.085	-0.013
DA (m)	0.889	-0.038	0.079	0.444	0.067	0.001
Clouds (location)	-0.053	0.143	0.055	-0.034	0.075	0.931
Clouds (whole)	0.094	0.134	0.160	0.009	0.060	0.917

 Table 4
 Scores of the six weather variables used in the factor analysis

The significant structuring variables (> 0.8, following [44]) are indicated in bold characters

MG (mag) magnetic heading, *TR (True)* true heading, *WS (m/s)* windspeed, *CW (m/s)* crosswind calculation, *HW (m/s)* headwind/tailwind, *TP (°C)* temperature, *WC (°C)* windchill, *RH (%)* relative humidity, *HI (°C)* heat stress index, *DP (°C)* dewpoint temperature, *WB (°C)* wet bulb temperature, *BP (mb)* barometric pressure, *AL (m)* altitude, *DA (m)* density altitude, clouds (location) = % of cloud cover in the place of observation, clouds (whole) = % of cloud cover in the observable surrounding

Table 5 General linear mixed models (GLMM) assessing the effects of weather variables on the occurrence of different behavioural categories displayed by horses

	Feeding	Locomotion	Resting	Social
df	4, 1119	4, 436	3, 1205	4, 405
F1-T	ns	F = 10.569 p = 0.001	ns	F = 6.932 p = 0.009
F2-H	ns	ns	ns	ns
F3-Mag	ns	ns	ns	ns
F4-Alt	ns	ns	F = 8.361 p = 0.004	ns
F5-Wind	F = 3.950 p = 0.047	ns	ns	ns
F6-Cloud	F = 4.051 p = 0.044	F = 3.697 p = 0.055	F = 10.829 p = 0.001	ns
Dispersion	ns	ns	F = 8.527 p = 0.004	ns
Period	F = 65.293 p < 0.001	F = 17.835 p < 0.001	ns	F = 3.367 p = 0.026

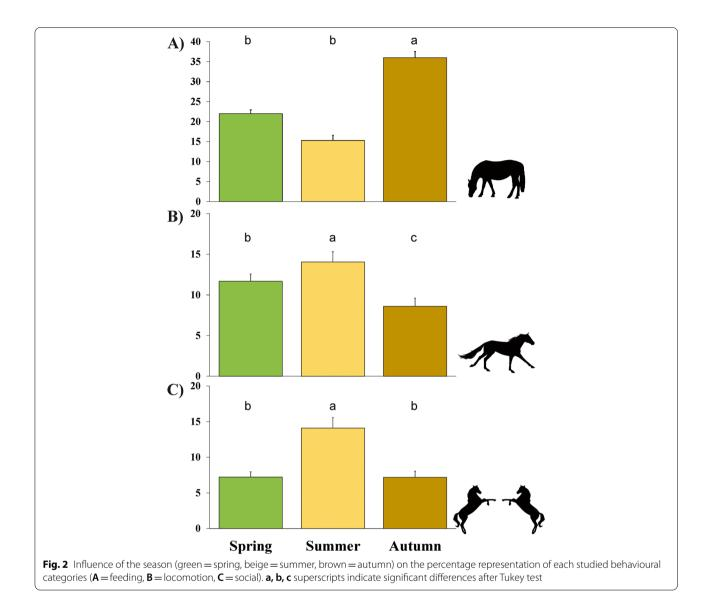
FX-X = Factors after PCA analysis (see Table 4) related to temperature, humidity, magnetic heading, altitude, wind speed, and cloudiness respectively *ns* not significant

Discussion

Weather effect

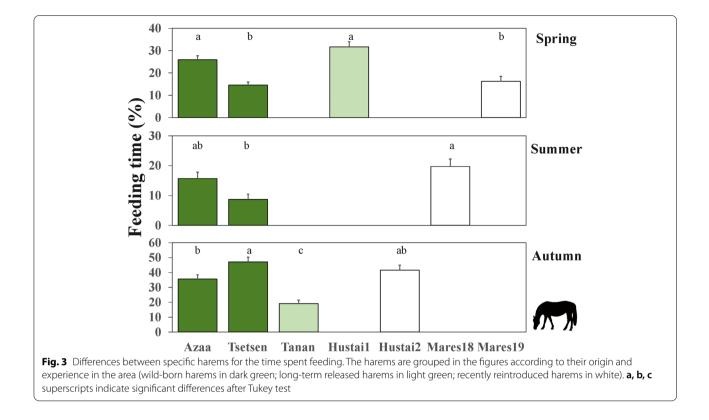
Weather conditions are known to affect the behaviour of animals and the response of animals to the environment is vital for their survival. That is especially true for Mongolia's continental and arid climate, defined by extreme temperature and precipitation variability. Our results indicate that there are seasonal changes in behaviour of Przewalski's horses, and that weather conditions influence the behaviour of the species. These findings may help for future conservation of endangered Przewalski's horses, especially considering global climate change.

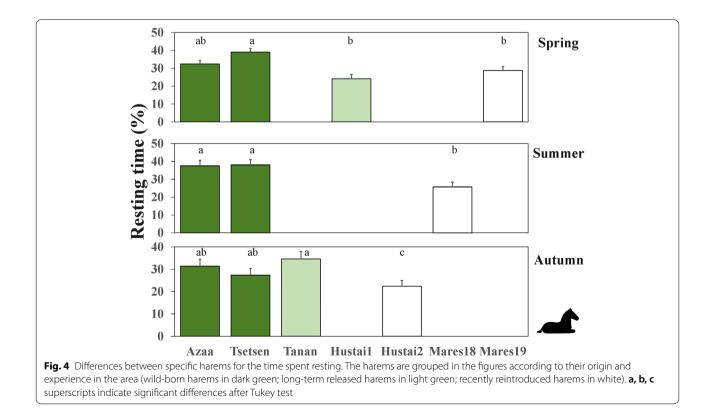
During our study, occurrence of feeding behaviour significantly increased with cloudiness and during windy conditions and was also more frequent in autumn compared to spring and summer. This result complements the research conducted by Van Dierendonck and Wallis de Vries [25] who described that the maximum number of hours spent grazing in free-living Przewalski horses in Mongolia was documented during fall and winter

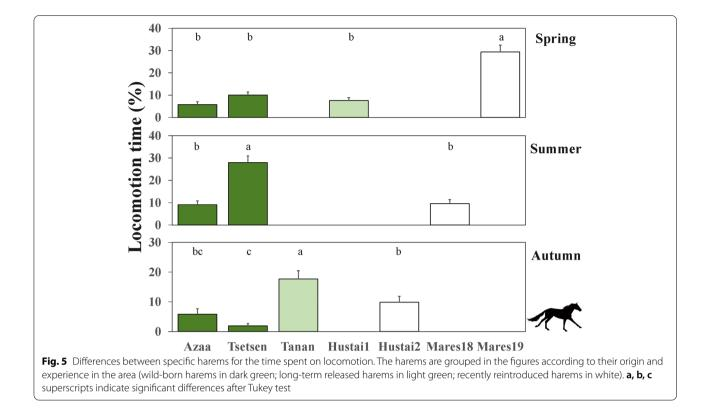


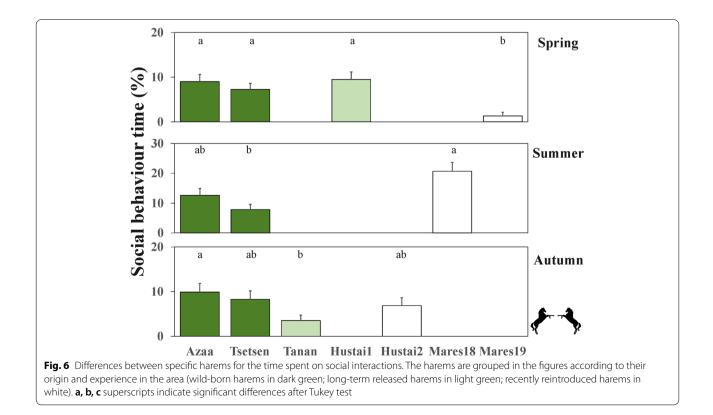
seasons. Souris et al. [45] described, that feeding is negatively influenced by temperature, this corresponds with our result as in autumn the temperature is typically lower than in summer and late spring. As described by Berger et al. [24] food intake accounts for 40% of total activity of Przewalski's horses in the summer season (the lowest amount of food intake through the year) which also fits with our results. However, during their research horses spent 62% of time feeding throughout the spring season, representing the highest level of the year. This outcome is contradictory to our result and may be explained by the fact that Berger et al. [24] observed horses in semireserve, possibly with more favourable climatic conditions and feed composition. In grasslands of central Asia, the leaf/stem ratio of plant decreases with rising temperatures, promoting the formation of structural carbohydrates, resulting in reduced digestibility of pasture fodder [46]. For this reason, Przewalski's horses in Gobi might be forced to dedicate more time to grazing in autumn, as the quality of forage after warm summer is considerably lower in these areas.

In the GGBSPA, Przewalski's horses live on the edge of their original habitat [5, 7, 8] and are highly water limited [36]. The need to stay in relative proximity to water points to be able to drink at least two times per day is forcing them to feed on non-preferred or even normally avoided plants during warmer days. Only after the sunset and during cooler climatic conditions (windy and cloudy weather) they are able to move to more favourable feeding areas [36]. Even during late spring, the temperatures









could be considerably high (reaching up to 26°C, National Statistical Office of Mongolia [41]), limiting the movement of horses. The proximity of mostly undesirable feed sources and inability to move to different areas might cause horses to switch from feeding to alternative behaviours.

Wind plays an important role in habitat use and feeding behaviour of ungulates. During the warm season, ungulates often move to windy and sparsely vegetated sites to avoid biting insects [47]. Activity of biting insects is positively correlated with air temperature and negatively influenced by wind speed [48]. Therefore, windy weather provides horses of Gobi with the opportunity to feed undisturbed and to choose areas preferred for feeding without the necessity of searching shelter from insects. This phenomenon has been already described in previous research stating that serious harassment from biting insects might decrease feed intake in ungulates and resting period, impacting their well-being and body condition [49, 50].

As described in previous research, Przewalski's horses significantly decrease their metabolic rate during the winter season to cope with food scarcity and harsh weather [51-53]. Therefore, the increase in feeding activity during autumn might be explained by the attempt to make the most of the still available pasture to prepare for upcoming rough climate conditions.

Horses observed in our research showed higher locomotion activity in summer compared to spring and autumn, and their movement was positively explained by temperature and cloudiness. This outcome is consistent with the research by Arnold et al. [54] who stated that Przewalski's horses in semi-natural conditions present much lower locomotion activity in the cold season in comparison to spring and summer season. However, previous research conducted in the GGBSPA was contradictory to our results and stated that locomotion was more or less constant over the whole observation period and did not change with temperature (May to September, [45]). Nonetheless that study was done considering only recently released horses. Blood-sucking insects are very possibly a significant factor influencing locomotive behaviour of Przewalski's horses in summer forcing them to frequently move and seek shelter from insect bites. As demonstrated by Blank [47] the largest proportion of insect-repelling behaviour in ungulates occurs during the warm and windless summer season, which is the time of year when most activity of biting insects occurs. Ungulates frequently move to specific landscape features to find high and unvegetated sites with reduced temperatures and higher wind speeds to avoid insect.

The horses preferred to rest in the lowlands during our investigation, and the frequency of resting decreased with cloudiness. While resting, horses maintained lower distance among each other. Research conducted on Przewalski's horses from May to September [45] and research conducted on domestic horses year-round [55] found that resting is positively influenced by temperature. Resting behaviour usually implies lower metabolic rate, and a reduction in metabolic rate is a typical reaction to extreme temperatures [51]. In Gobi, where almost no shadow exists, cloudy weather may provide relieve from constant radiant heat and allow horses to stop resting and engage in more active behaviours.

Resting behaviour is heavily influenced by feed availability. It lasts longer when the feed sources are abundant [25, 24, 56, 57] and is almost non-existent when there is not enough feed [25, 24, 56–59]. The positive relationship between resting and lowlands, as, in the studied area, food is usually more plentiful and of higher quality in lowlands than at higher altitudes, could be explained by this fact (1550–1805 mamsl, own data). This fits with the research of Heintzelmann-Gröngröft [60] who stated that it is typical for wild horses to rest in open grasslands.

Studies measuring spatial proximity in resting horses showed significant variations in the distance measured between individuals [61–66]. However, in ungulates vulnerable to predation (such as the Przewalski's horses in Gobi [67]) greater group cohesion supports the dilution effect [68, 69] and increases confusion in predators [70, 71] by creating "safety in numbers". When group members are closer to each other, the predator gets more confused, and it might be harder to aim the attack on a particular animal [72]. Lower group dispersion observed during resting might be explained as anti-predatory behaviour (higher vigilance) in wild Przewalski's horses.

Social interactions

During our research, horses showed increased social interactions under warmer weather conditions. Social interactions were also affected by period, being more frequent in summer compared to spring and autumn. Berger et al. [24] stated that over the period of the year, the general pattern of activity and feeding of semi-wild group of Przewalski's horse females was closely linked to the time of sunset and sunrise and during daytime most of the social activity occurred.

In some mammalian species, no correlation was found between weather and social interactions [73]. However, in some other [74–76] including ungulates [77, 78] the social interactions might decrease with increasing environmental pressure to reduce the risk of thermal stress. Following this logic, horses in Gobi should engage less in interactions during warm weather conditions and during summer season, when temperatures are generally high, and environment is more demanding than in autumn and spring. However, we observed opposite trend. It could be explained by the fact that during the warm season, the insect harassment is the highest as described by Blank [47] and therefore horses might tend to engage more in social insect repelling behaviour, such as grooming (although we did not distinguish between positive and agonistic interactions in our analyses). The higher frequency of social interactions could not be explained by sexual activity of the selected groups, as it was the highest in spring period during our research (spring: 31 sexual interactions observed; summer: 7; autumn: 22; own data). This result is in contradiction to the study by Stevens [79] who described that the number of social interactions in feral horses was significantly higher in the breeding period.

Przewalski's horses have been translocated to a variety of environments, most typically to mesic habitats and semi-desert areas [8]. True arid-living species have phenotypic, physiological, and behavioural characteristics to deal with high heat and water stress [80, 81]. Przewalski's horses, as a mesic evolved species, are unlikely to have structural or physiological characteristics that would help them to survive in the desert. However, behavioural mechanisms like social structure [82], daily budget [83], and locomotion patterns [84] may be modified to allow them to cope with these relatively unfamiliar and severe environments and they can thrive in arid environments as long as they have regular access to water sources [25].

Group behavioural patterns

We observed an interesting pattern when comparing occurrence of the selected behaviours in different studied groups: The free-ranging, wild-born groups Azaa and Tsetsen shared common behavioural pattern for feeding in summer. However, in spring and autumn, they differed. These differences could be caused by the fact that Tsetsen is an inexperienced harem-holder, and his harem had not existed for a significant period when our observations were conducted. His first harem (Tsetsen) was formed in 2018 only 2 months before the start of our fieldwork. As described by Klimov [85] a harem led by an inexperienced stallion might shift to anomalous behaviours and might not present typical daily activity budget of stable groups.

Moreover, the feeding behaviour displayed by Hustail harem, which consisted of mares brought in summer 2018 and a wild stallion Hustai, was very similar to that of the wild-born and stable Azaa harem. Hustail harem showed such similar behaviour to that of the Azaa harem after approximately 1 year, supporting the research by Scheibe et al. [38] who found that Przewalski's horses adapt to novel conditions and start to present the typical yearly behavioural pattern of wild-born horses living in the native habitat 1 year after being translocated.

Nevertheless, when the same females were led by Tanan stallion (who defeated Hustai stallion) the time dedicated to feeding greatly differed from both wild-born groups. Even if these mares were in Gobi for more than 1 year and clearly started to present the typical behavioural pattern of wild-born horses in spring, their behaviour was indeed influenced by the change of the stallion. Stallions may play an important role when exploring a novel environment [86] and have the ability to play a unique role in the decision-making process. Indisputably, holding females together is part of their reproductive strategy, and specialised acts such as herding allows them to affect the behaviour of the entire group [87]. The fact that Hustai2 harem, consisting of the stallion Hustai and mares brought in spring 2019, shared similar feeding pattern with both wild-born groups in autumn, support the stallion influence interpretation.

The wild-born, free-ranging groups Azaa and Tsetsen shared common behavioural pattern for resting during all studied periods. Both, Azaa and Tsetsen, shared similar resting pattern with free-ranging Tanan in autumn, and in spring, Azaa shared the pattern with free-ranging Hustai1 and Mares19 (enclosure). Mares18 (enclosure) differed from both, Azaa and Tsetsen and Hustai2 (enclosure) different from all three free-ranging groups in autumn. This variation in resting time might be caused by the fact, that Hustai2 and Mares18 were observed only in the enclosure. As described by Keiper and Receveur [88], size of the area used by horses has a significant influence on time dedicated to resting and in general, horses in smaller enclosures tend to rest less. Nonetheless, one of the enclosed groups, Mares19, did not differ from freeranging Azaa and Hustail in the resting pattern in spring.

Keiper and Receveur [88] also found that locomotion in Przewalski's horses is influenced by the size of enclosure. However, we only observed this trend in spring, when Mares19 (enclosure) differed in the locomotion pattern from free-ranging Azaa, Tsetsen and Hustai, who shared similar pattern. During our research in summer and autumn this trend was not observed.

In spring, we found that free-ranging groups of Azaa, Tsetsen and Hustail shared similar pattern in social behaviour, and enclosed Mares19 differed from these three groups. In previous research it was described that area size influences the rate of social interactions among horses, as individuals in smaller enclosures were reported to engage more in social interactions than those on large pastures [88, 89]. Nonetheless, we did not find such differences between enclosed and free-ranging groups in autumn and summer. During our research, we detected influence of the harem characteristic on the activity budget. One of the factors was harem origin and experience. It was described in previous research that after the release, wild horses might show differences from the typical pattern in specific behaviours, such as locomotion and resting up to 1 year [38], or even 2 years after the release [90]. In general, differences from the typical annual behavioural pattern of Przewalski's horses presented in our results can be explained by the period of adaptation of recently reintroduced horses to the seasonal change of climatic and nutritional conditions, as also described by Scheibe et al. [38], and Boyd and Bandi [90].

Nonetheless, we also detected influence caused by the characteristics of harem holder (dominant stallion) and area size on the behavioural pattern of Przewalski's horses.

During our research, only two groups (Azaa and Tsetsen) were observed in all three seasons as the structure of other groups was changing through the observation period or included the observation of horses transported from Europe in 2019 (i.e., new groups). Winter monitoring was not possible due to low accessibility to the area (frozen paths) and impossibility to record the herds due to the extremely low temperatures. For this reason, we emphasize a need for further research concerning more groups (if possible, same ones) and all seasons (including winter).

Implications for conservation

It was stressed by several studies that appropriate response of animals to the environment is vital for their survival [42, 91, 92].

The disastrous winter of 2009 and 2010, resulting in the loss of the 60% of Przewalski's horse population, demonstrated how sensitive are the small and spatially restricted populations to severe climatic and environmental changes [27]. As stated by Slotta-Bachmayr [93] the severity level of natural climatic conditions has the highest influence on extinction risk and population size of Przewalski's horses in the Great Gobi B, according to population simulation model VORTEX. The extinction risk for severe weather disasters measured by Slotta-Bachmayr [93] was 37%, even for initial population size larger than 500 individuals. The Przewalski's horse population in the GGBSPA is still significantly smaller and thus highly susceptible to severe weather conditions.

According to the 2014 Mongolia Second Assessment Report on Climate Change, the impact of climate change is already visible in Mongolia and this country is highly vulnerable being ranked 8th among over 100 countries according to the Global Climate Risk Index.

Page 14 of 17

Winters are becoming warmer and snowier; the temperature is expected to increase continuously in all seasons and there is a high probability of climate anomalies happening more often in future [94]. In this study we found out that there is an important link between the behaviour of Przewalski's horse and different weather factors. These findings might assist in the successful selection of future reintroduction sites and in further conservation of the species, especially in the view of intensifying climate change and alteration of weather patterns.

Abbreviation

GGBSPA: Great Gobi B Strictly Protected Area.

Supplementary Information

The online version contains supplementary material available at https://doi.org/10.1186/s40850-022-00130-z.

Additional file 1: Table S1. Pearson's correlations among all weather variables measured during the research. Table S2. Pearson's correlations among all the weather variables and the percentage representation of each studied behavioural categories.

Acknowledgements

We thank the management of the GGBSPA for the permission to conduct our research and support during fieldwork and data processing, we especially appreciate the assistance of all rangers, especially Dalaitseren Sukhbaatar. We thank Lena Michler for the advice given during fieldwork and afterwards. We especially appreciate the contribution of Prague Zoo for promoting this research (Barbora Dobiášová), supporting and funding the data collection. We express our gratitude to all the students at the Czech University of Life Sciences – Wildlife Management master program, who assisted with the video analysis. The research was partially funded by the Faculty of Tropical AgriSciences (IGA-20213104) and Nadace "Nadání Josefa, Marie a Zdeňky Hlávkových".

Authors' contributions

AB, FC, MK, GO, JŠ and MB conceived the ideas and designed the methodology; AB and FC collected and processed the data; FC and AB analyzed the data; AB and FC led the writing of the manuscript. All authors contributed critically to the drafts and gave final approval for publication.

Funding

This study was supported by the Faculty of Tropical AgriSciences (IGA-20213104), Zoo Praha and Nadace "Nadání Josefa, Marie a Zdeňky Hlávkových".

Availability of data and materials

The datasets used and/or analysed during the current study are available from the corresponding author on reasonable request.

Declarations

Ethics approval and consent to participate

Not applicable. The whole study was non-invasive for the studied animals.

Consent for publication

Not applicable.

Competing interests

The authors declare that they have no competing interests.

Author details

¹Faculty of Tropical AgriSciences, Czech University of Life Sciences Prague, Prague, Czech Republic. ²Great Gobi B Strictly Protected Area, Takhin Tal, Mongolia. ³Zoo Praha, U Trojského zámku 120/3, Prague, Czech Republic.

Received: 23 November 2021 Accepted: 11 May 2022 Published online: 09 June 2022

References

- Seddon PJ, Armstrong DP, Maloney RF. Developing the science of reintroduction biology. Conserv Biol. 2007;212:303–12. https://doi.org/10.1111/j. 1523-1739.2006.00627.x.
- Armstrong DP, Seddon PJ. Directions in reintroduction biology. Trends Ecol Evol. 2008;23:20–5. https://doi.org/10.1016/j.tree.2007.10.003.
- Baguette M, Blanchet S, Legrand D, Stevens VM, Turlure C. Individual dispersal, landscape connectivity and ecological networks. Biol Rev. 2013;88:310–26. https://doi.org/10.1111/brv.12000.
- Wolf CM, Garland T Jr, Griffith B. Predictors of avian and mammalian translocation success: reanalysis with phylogenetically independent contrasts. Biol Conserv. 1998;86:243–55.
- 5. Gao X, Gu ZJ. The change on the distribution area of the wild horse in the modern times. Arid Zone Res. 1989;2:10.
- Macaluso W, Williams CK, Terhune TM II. Testing northern bobwhite reintroduction techniques in the northern edge of their range. Nal Quail Symp Proc. 2017;8:49.
- Paklina N, Pozdnyakova M. Why the Przewalski horses of Mongolia died out. Przewalski Horse. 1989;24:30–4.
- Wakefield S, Knowles J, Zimmermann W, Van Dierendonck M. 2002 status and action plan for the Przewalski's horse (*Equus ferus przewalskii*). In: Moehlman PD, editor. Equids, zebras, asses and horses status survey and conservation action plan. Cambridge: UNC/SSC Equid Specialist Group, IUCN Publications Services Unit; 2002. p. 82–92.
- Wallach AD, Inbar M, Scantlebury M, Speakman JR, Shanas U. Water requirements as a bottleneck in the reintroduction of European roe deer to the southern edge of its range. Can J Zool. 2007;85:1182–92. https:// doi.org/10.1139/Z07-098.
- Zhang Y, Cao QS, Rubenstein DI, Zang S, Songer M, Leimgruber P, et al. Water use patterns of sympatric Przewalski's horse and khulan: interspecific comparison reveals niche differences. PLoS One. 2015;10:7. https:// doi.org/10.1371/journal.pone.0132094.
- King SR, Boyd L, Zimmermann W, Kendall BE. *Equus ferus*: IUCN; 2015. https://doi.org/10.2305/IUCN.UK.2015-2.RLTS.T41763A45172856.en. cited 30 Sep 2021
- 12. IUCN, SSC. Guidelines for reintroductions and other conservation translocations. Gland: Camb UK IUCNSSC Re-Introd Spec Group; 2013.
- Dickens MJ, Delehanty DJ, Romero LM. Stress: an inevitable component of animal translocation. Biol Conserv. 2010;143:29–41. https://doi.org/10. 1016/j.biocon.2010.02.032.
- Swaisgood RR. The conservation-welfare nexus in reintroduction programmes: a role for sensory ecology. Anim Welf. 2010;19:125–37.
- 15. Teixeira CP, De Azevedo CS, Mendl M, Cipreste CF, Young RJ. Revisiting translocation and reintroduction programmes: the importance of considering stress. Anim Behav. 2007;73(1):1–3. https://doi.org/10.1016/j.anbeh av.2006.06.002.
- Fritts SH, Bangs EE, Fontaine JA, Johnson MR, Phillips MK, Koch ED, et al. Planning and implementing a reintroduction of wolves to Yellowstone National Park and Central Idaho. Restor Ecol. 1997;5:7–27. https://doi.org/ 10.1046/j.1526-100X.1997.09702.x.
- Jefferies DJ, Wayre P, Jessop RM, Mitchell-Jones AJ. Reinforcing the native otter *Lutra* lutra population in East Anglia: an analysis of the behaviour and range development of the first release group. Mammal Rev. 1986;16:65–79.
- Mateju J, Říčanová Š, Poláková S, Ambros M, Kala B, Matějů K, et al. Method of releasing and number of animals are determinants for the success of European ground squirrel (Spermophilus citellus) reintroductions. Eur J Wildl Res. 2012;58:473–82. https://doi.org/10.1007/ s10344-011-0597-8.

- Moehrenschlager A, Macdonald DW. Movement and survival parameters of translocated and resident swift foxes *Vulpes velox*. Anim Conserv. 2003;6:199–206. https://doi.org/10.1017/S1367943003251.
- Truett JC, Dullum JA, Matchett MR, Owens E, Seery D. Translocating prairie dogs: a review. Wildl Soc Bull. 2001;29:863–72.
- Wanless RM, Cunningham J, Hockey PA, Wanless J, White RW, Wiseman R. The success of a soft-release reintroduction of the flightless Aldabra rail (*Dryolimnas cuvieri aldabranus*) on Aldabra atoll, Seychelles. Biol Conserv. 2002;107:203–10. https://doi.org/10.1016/S0006-3207(02)00067-8.
- 22. Letty J, Marchandeau S, Clobert J, Aubineau J. Improving translocation success: an experimental study of anti-stress treatment and release method for wild rabbits. Anim Conserv. 2000;3:211–9. https://doi.org/10. 1111/j.1469-1795.2000.tb00105.x.
- Miller B, Ralls K, Reading RP, Scott JM, Estes J. Biological and technical considerations of carnivore translocation: a review. Anim Conserv. 1999;2:59–68.
- 24. Berger A, Scheibe KM, Eichhorn K, Scheibe A, Streich J. Diurnal and ultradian rhythms of behaviour in a mare group of Przewalski horse (*Equus ferus przewalskii*), measured through one year under semireserve conditions. Appl Anim Behav Sci. 1999;64:1–17.
- 25. Van Dierendonck MC, Wallis de Vries MF. Ungulate reintroductions: experiences with the takhi or Przewalski horse (*Equus ferus przewalskii*) in Mongolia. Biol Conserv. 1996;10:728–40.
- ITG International Takhi Group. Great Gobi B Biosphere: ITG; 2016. Available from: https://savethewildhorse.org/en/great-gobi-b-biosphere//. Cited 20 Oct 2021.
- Kaczensky P, Ganbataar O, Altansukh N, Enkhsaikhan N, Stauffer C, Walzer C. The danger of having all your eggs in one basket—winter crash of the re-introduced Przewalski's horses in the Mongolian Gobi. PLoS One. 2011;612:28–57. https://doi.org/10.1371/journal.pone.0028057.
- Massaro M, Chick A, Kennedy ES, Whitsed R. Post-reintroduction distribution and habitat preferences of a spatially limited island bird species. Anim Conserv. 2008;2:54–64. https://doi.org/10.1111/acv.12364.
- Viola K, Katalin O, István S, Zsolt V, Csilla C, Bettina N, et al. Analysis of habitat use, activity, and body condition scores of Przewalski's horses in Hortobagy National Park, Hungary. Nat Conserv Res. 2019;4:1–2. https:// doi.org/10.1016/j.gecco.2020.e01407.
- King SRB, Gurnell J. Habitat use and spatial dynamics of takhi introduced to Hustai National Park, Mongolia. Biol Conserv. 2005;124:277–90. https:// doi.org/10.1016/j.biocon.2005.01.034.
- Schoenecker KA, King SRB, Nordquist MK, Nandintsetseg D, Cao Q. Habitat and diet of equids. Behaviour of horses, zebras, and asses. In: Ransom JI, Kaczensky P, editors. Wild Equids: ecology, management, and conservation. Baltimore: John Hopkins University Press; 2016. p. 41–57.
- King SRB, Asa C, Pluhacek J, Houpt KA, Ransom JI. Behaviour of horses, zebras, and asses. In: Ransom JI, Kaczensky P, editors. Wild Equids: ecology, management, and conservation. Baltimore: John Hopkins University Press; 2016. p. 23–40.
- Duncan P. Time budgets of Camargue horses. III Environmental influences. Behaviour. 1985;92:188–208.
- Pratt RM, Putman RJ, Ekins JR, Edwards PJ. Use of habitat by free-ranging cattle and ponies in the new Forest, Southern England. J Appl Ecol. 1986;23:539–57.
- King SRB. Delinquency Behavioural ecology of Przewalski horses (*Equus przewalskii*) reintroduced to Hustai National Park, Mongolia [Doctoral dissertation]. [Queen Mary, UK]. London: University of London; 2002.
- Rubenstein DI, Cao QS, Chiu J. 2016 Equids and ecological niches: behavioural and life history variations on a common theme. In: Ransom JI, Kaczensky P, editors. Wild Equids: ecology, management, and conservation. Baltimore: John Hopkins University Press; 2016. p. 56–68.
- Gersick AS, Rubenstein DI. Physiology modulates social flexibility and collective behaviour in equids and other large ungulates. Philos Trans R Soc B. 2017;372:20160241. https://doi.org/10.1098/rstb.2016.0241.
- Scheibe KM, Lange B, Lange V, Eichhorn E, Scheibe A, Streich J. Przewalskipferde in einem Semireservat–Verhaltensuntersuchungen zur Vorbereitung einer Auswilderung. Curr Res Appl Ethol. 1997;376:120–31.
- Kaczensky P, Enkhsaihan N, Ganbaatar O, Samjaa R, von Wehrden H, Walzer C. Takhis, Khulans, wolves and vegetation – an ecosystem approach for Takhi conservation. Mong J Biol Sci. 2004;2:60.

- Kaczensky P, Ganbaatar O, von Wehrden H, Walzer C. Resource selection by sympatric wild equids in the Mongolian Gobi. J Appl Ecol. 2008;45:1762–9. https://doi.org/10.1111/j.1365-2664.2008.01565.x.
- National Statistic Office of Mongolia. 1212; 2021. Available from: https://www.1212.mn/default.aspx?fbclid=IwAR0BEXeCvXQhyRjP_ kUAmDcNmEHTI40knH-nMilphtaOsOvy2UZLDZAr7x8//. Cited 20 Oct 2021.
- McDonnell SM, Haviland JC. Agonistic ethogram of the equid bachelor band. Appl Anim Behav Sci. 1995;43:147–88.
- McDonnell SM, Poulin A. Equid play ethogram. Appl Anim Behav Sci. 2002;78:263–90. https://doi.org/10.1016/S0168-1591(02)00112-0.
- Budaev SV. Using principal components and factor analysis in animal behaviour research: caveats and guidelines. Ethology. 2010;116:472– 80. https://doi.org/10.1111/j.1439-0310.2010.01758.x.
- 45. Souris AC, Kaczensky P, Julliard R, Walzer C. Time budget-, behavioural synchrony- and body score development of a newly released Przewalski's horse group *Equus ferus przewalskii*, in the great Gobi B strictly protected area in SW Mongolia. Appl Anim Behav Sci. 2007;107:307–21. https://doi.org/10.1016/j.applanim.2006.09.023.
- Shi Y, Ma Y, Ma W, Liang C, Zhao X, Fang J, et al. Large scale patterns of forage yield and quality across Chinese grasslands. Sci Bull. 2013;58:10.
- Blank DA. Insect-repelling behaviour in goitered gazelles: responses to biting fly attack. Eur J Wildl Res. 2020;66:1–2. https://doi.org/10.1007/ s10344-020-01382-1.
- Baldacchino F, Puech L, Manon S, Hertzog LR, Jay-Robert. Biting behaviour of Tabanidae on cattle in mountainous summer pastures, Pyrenees, France, and effects of weather variables. Bull Entomol Res. 2014:471–9. https://doi.org/10.1017/S0007485314000170.
- Helle T, Aspi J, Lempa K, Taskinen E. Strategies to avoid biting flies by reindeer: field experiments with silhouette traps. Ann Zool Fenn. 1992;29:69–74.
- Weladji RB, Holand Ø, Almøy T. Use of climatic data to assess the effect of insect harassment on the autumn weight of reindeer (*Rangifer tarandus*) calves. J Zool. 2003;260:79–85. https://doi.org/10.1017/S0952 836903003510.
- Arnold W, Ruf T, Reimoser S, Tataruch F, Onderscheka K, Am SF. Nocturnal hypometabolism as an overwintering strategy of red deer (*Cervus elaphus*). J Physiol Regul Integr Comp Physiol. 2004;286:174–81. https://doi.org/10.1152/ajpregu.00593.2002.
- Kuntz R, Kubalek C, Ruf T, Tataruch F, Arnold W. Seasonal adjustment of energy budget in a large wild mammal, the Przewalski horse (*Equus ferus przewalskii*) I. Energy intake. J Exp Biol. 2006;209:4557–65. https:// doi.org/10.1242/jeb.02536.
- Scheibe KM, Streich WJ. Annual rhythm of body weight in Przewalski's horses (*Equus ferus przewalskii*) biol. Rhythm Res. 2003;34:383–95. https://doi.org/10.1076/brhm.34.4.383.26227.
- Arnold W, Ruf T, Kuntz R. Seasonal adjustment of energy budget in a large wild mammal, the Przewalski horse (*Equus ferus przewalskii*) II. Energy expenditure. J Exp Biol. 2006;22:4566–73. https://doi.org/10. 1242/jeb.02536.
- Ihle P. Ethologische Studie über den Tagesrhythmus von Pferden in Abhängigkeit von der Haltungsform. [Doctoral dissertation]. Ludwigstraße: University of Gießen; 1984.
- Boyd L, Houpt KA. Activity patterns. In: Boyd L, Houpt KA, editors. Przewalski's horse: the history and biology of an endangered species. New York: State University of New York Press; 1994. p. 195–227.
- Woodfine T. The Eelmoor Marsh Przewalski's horse Project: The Complementary Management of an Endangered Equid and a British Nature Reserve [Doctoral dissertation]. Lexington: University of Kentucky; 2003.
- Hechler B. Beitrag zur Ethologie des Islandpferdes [Doctoral dissertation]. Ludwigstraße: University of Gießen; 1971.
- 59. Zeitler-Feicht M. Handbuch Pferdeverhalten. Stuttgart: Eugen Ulmer, Inc.; 2008.
- Heintzelmann-Gröngröft B. Spezielle Ethologie Pferd. In: Bogner H, Grauvogl A, editors. Verhalten landwirtschaftlicher Nutztiere. Stuttgart: Eugen Ulmer; 1984. p. 87–147.
- Cameron EZ, Setsaas TH, Linklater WL. Social bonds between unrelated females increase reproductive success in feral horses. P Natl Acad Sci. 2009:50–3. https://doi.org/10.1073/pnas.0900639106.

- 62. Christensen JW, Zharkikh T, Ladewig J, Yasinetskaya N. Social behaviour in stallion groups (*Equus przewalskii* and *Equus caballus*) kept under natural and domestic conditions. Appl Anim Behav Sci. 2002;76:11–20.
- 63. Crowell-Davis SL, Houpt KA, Carini CM. Mutual grooming and nearestneighbor relationships among foals of Equus caballus. Appl Anim Behav Sci. 1986;15:113–23.
- Heitor F, Oom MM, Vicente L. Social relationships in a herd of Sorraia horses part II. Factors affecting affiliative relationships and sexual behaviours. Behav Process. 2006;73:231–9. https://doi.org/10.1016/j.beproc. 2006.05.005.
- 65. Kimura R. Mutual grooming and preferred associate relationships in a band of free-ranging horses. Appl Anim Behav Sci. 1998;59:265–76.
- Sigurjónsdóttir H, Van Dierendonck MC, Snorrason S, Thórhallsdóttir AG. Social relationships in a group of horses without a mature stallion. Behav. 2003;140:783–804. https://doi.org/10.1163/156853903322370670.
- Robert N, Walzer C, Rüegg SR, Kaczensky P, Ganbaatar O, Stauffer C. Pathologic findings in reintroduced Przewalski's horses (*Equus caballus przewalskii*) in southwestern Mongolia. J Zoo Wildl Med. 2005;36:273–85. https://doi.org/10.1638/03-035.1.
- Dehn MM. Vigilance for predators: detection and dilution effects. Behav Ecol Sociobiol. 1990;26:337–42.
- Hamilton WD. Geometry for the selfish herd. J Theor Biol. 1971;31:295–311.
- Milinski M. Experiments on the selection by predators against spatial oddity of their prey. Z Tierpsychol. 1977;43:311–25.
- Neill S, Cullen JM. Experiments on whether schooling by their prey affects the hunting behaviour of cephalopods and fish predators. J Zool. 1974;172:549–69.
- Lehtonen J, Jaatinen K. Safety in numbers: the dilution effect and other drivers of group life in the face of danger. Behav Ecol Sociobiol. 2016;70(4):449–58 http://www.jstor.org/stable/44857058.
- Ross RA, Giller PS. Observations on the activity patterns and social interactions of a captive group of blackcapped or brown capuchin monkeys (*Cebus apella*). Primates. 1988;3:307–17.
- Bernstein IS, Baker SC. Activity patterns in a captive group of Celebes black ape (*Macaca nigra*). Folia Primatol. 1988;51:61–75.
- Taraborelli P, Moreno P. Comparing composition of social groups, mating system and social behaviour in two populations of *Micvocavia australis*. Mamm Biol. 2009;74:15–24. https://doi.org/10.1016/j.mambio.2008.08. 002.
- Young JK, González-Suárez M, Gerber LR. Determinants of agonistic interactions in California Sea lions. Behaviour. 2008;12:797–810.
- Fattorini N, Lovari S, Brunetti C, Baruzzi C, Cotza A, Macchi E, et al. Age, seasonality, and correlates of aggression in female Apennine chamois. Behav Ecol Sociobiol. 2018;72:1–7. https://doi.org/10.1007/ s00265-018-2584-5.
- Ismail K, Kamal K, Plath M, Wronski T. Effects of an exceptional drought on daily activity patterns, reproductive behaviour, and reproductive success of reintroduced Arabian oryx (*Oryx leucoryx*). J Arid Environ. 2011;75:125– 31. https://doi.org/10.1016/j.jaridenv.2010.09.017.
- 79. Stevens EF. Instability of harems offeral horses in relation to season and presence of subordinate stallions. Behaviour. 1990;112:149–61.
- Bartholomew GA, Dawson W. Desert Biology. Cambridge: Academic Press, Inc.; 1968.
- Cain JW, Krausman PR, Rosenstock SS, Turner JC. Mechanisms of thermoregulation and water balance in desert ungulates. Wildl Soc Bull. 2006;34:570–81. https://doi.org/10.2193/0091-7648(2006)34[570: MOTAWB]2.0.CO;2.
- Rubenstein DI. Life history and social organisation in arid adapted ungulates. J Arid Environ. 1989;17:145–56.
- Jarman P. Behaviour of topi in a shadeless environment. Zool Afr. 1977;12:101–11.
- Fryxell J, Sinclair A. Seasonal migration by white-eared kob in relation to resources. Afr J Ecol. 1988;26:17–31. https://doi.org/10.1111/j.1365-2028. 1988.tb01125.x.
- Klimov VV. Spatial-ethological organization of the herd of Przewalski horses (*Equus przewalskii*) in Askania-Nova. Appl Anim Behav Sci. 1988;21:99–115.
- Wolter R, Pantel N, Stefanski V, Moestl E, Krueger K. The role of an alpha animal in changing environmental conditions. Physiol Behav. 2014;133:236–43. https://doi.org/10.1016/j.physbeh.2014.05.025.

- Briard L, Deneubourg JL, Petit O. How stallions influence the dynamic of collective movements in two groups of domestic horses, from departure to arrival. Behav Process. 2017;142:56–63. https://doi.org/10.1016/j. beproc.2017.05.014.
- Keiper R, Receveur H. Social interactions of free-ranging Przewalski horses in semi-reserves in the Netherlands. Appl Anim Behav Sci. 1992;33:4.
- Hogan ES, Houpt KA, Sweeney K. The effectof enclosure size on social interactions and daily activity patterns of the captive Asiatic wild horse (Equusprzewalskii). Appl Anim Behav Sci. 1988;1:21.
- Boyd L, Bandi N. Reintroduction of takhi, *Equus ferus przewalskii*, to Hustai National Park, Mongolia: time budget and synchrony of activity pre-and post-release. Appl Anim Behav Sci. 2002:87–102. https://doi.org/10.1016/ S0168-1591(02)00088-6.
- Knight J. If they could talk to the animals. Nature. 2001;414:246–7. https:// doi.org/10.1038/35104708.
- Snijders L, Blumstein DT, Stanley CR, Franks DW. Animal social network theory can help wildlife conservation. Trends Ecol Evol. 2017;38:567–77. https://doi.org/10.1016/j.tree.2017.05.005.
- Slotta-Bachmayr LE, Boegel R, Kaczensky P, Stauffer C, Walzer C. Use of population viability analysis to identify management priorities and success in reintroducing Przewalski's horses to southwestern Mongolia. J Wildl Manag. 2004;684:790–8. https://doi.org/10.2193/0022-541X(2004) 068[0790:UOPVAT]2.0.CO;2.
- 94. Dagvadorj D, Batjargal Z, Natsagdorj L. Mongolia second assessment report on climate change 2014. Ulaanbator: Ministry of Environment and Green Development of Mongolia; 2014.

Publisher's Note

Springer Nature remains neutral with regard to jurisdictional claims in published maps and institutional affiliations.

Ready to submit your research? Choose BMC and benefit from:

- fast, convenient online submission
- thorough peer review by experienced researchers in your field
- rapid publication on acceptance
- support for research data, including large and complex data types
- gold Open Access which fosters wider collaboration and increased citations
- maximum visibility for your research: over 100M website views per year

At BMC, research is always in progress.

Learn more biomedcentral.com/submissions

